# The Education Pulse of Washington

November 19, 2024



## Survey Methodology

Strategies 360 conducted a mixed-mode, representative survey among 600 registered voters in Washington State.

Interviews were conducted October 11 – 16, 2024. A combination of web-hosted survey interviews accessed via text message and voter-file-matched online panel interviews were used to ensure greater coverage of the population sampled. All interviews were conducted with registered voters derived from the state voter file.

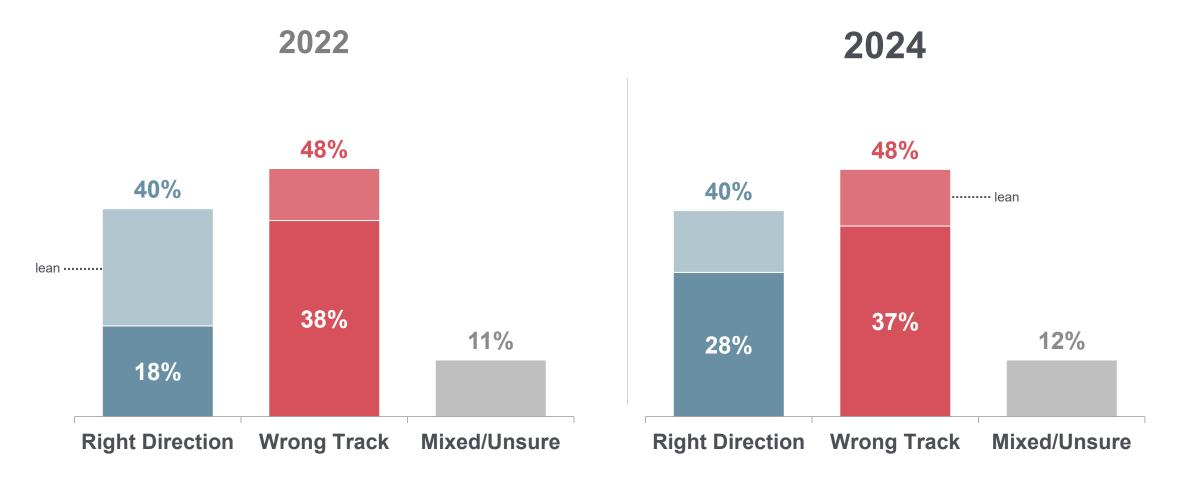
The margin of error for a survey of 600 interviews is ±4% at the 95% confidence level. The margin of error is higher for subsamples.



## Statewide Public Opinion Environment

Washington voters have mixed feelings regarding the direction of the state, a perception which has not changed since 2022.

### **Direction of Washington state\***



4

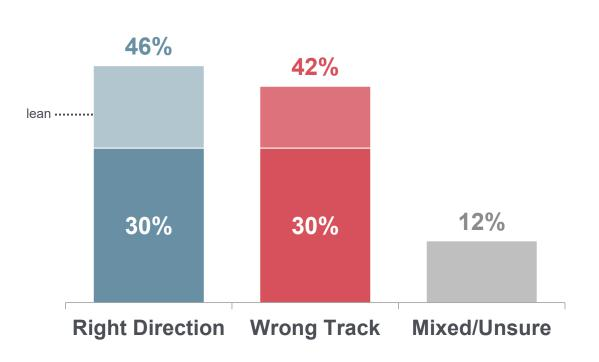
\*In general, would you say that things in the state of Washington are heading in the right direction or are things off on the wrong track?

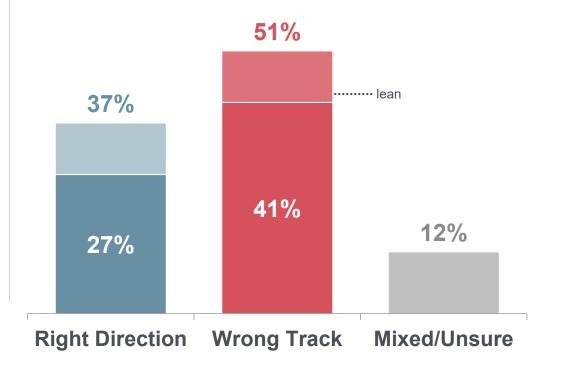
Striking distinction between King County voters (+4 right direction) contrasted with voters from the remainder of Washington State (-14 wrong direction).

**Direction of Washington state\*** 

### 2024: King County

2024: Remainder of WA





5

\*In general, would you say that things in the state of Washington are heading in the right direction or are things off on the wrong track?

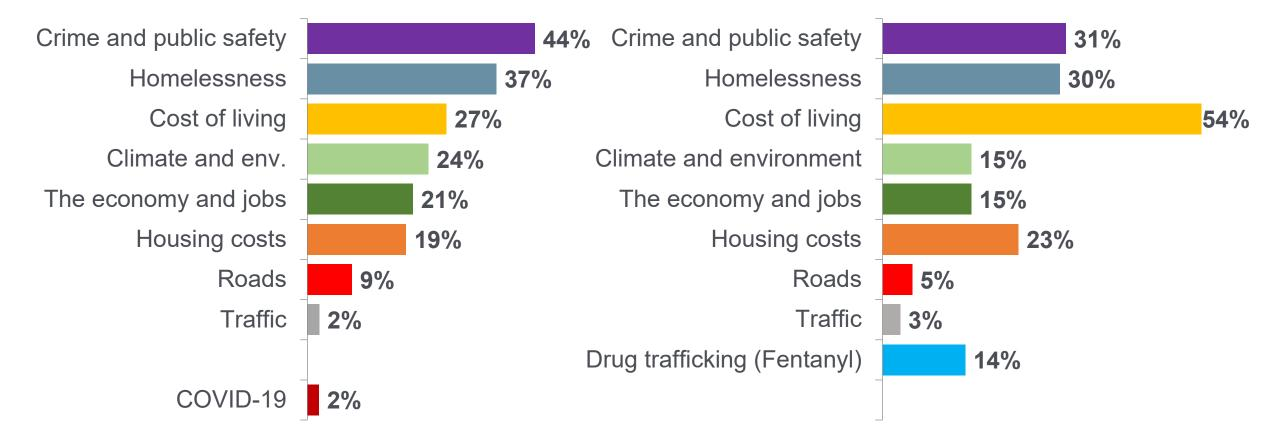
Washington voters are now most concerned with the cost of living, with twice as many voters citing the issue as did in 2022; priority rank of crime and safety declined somewhat, but drug trafficking including fentanyl is a rising concern.

### **Top Two Issues in Washington State\***

2022

6

### 2024



Registered voters across the state are satisfied with their communities and the environments, but deeply dissatisfied with the cost of living, cost of healthcare and the cost of housing. Local education lies squarely in the middle.

### Statewide Satisfaction Levels, 2024

total satisfied | total dissatisfied

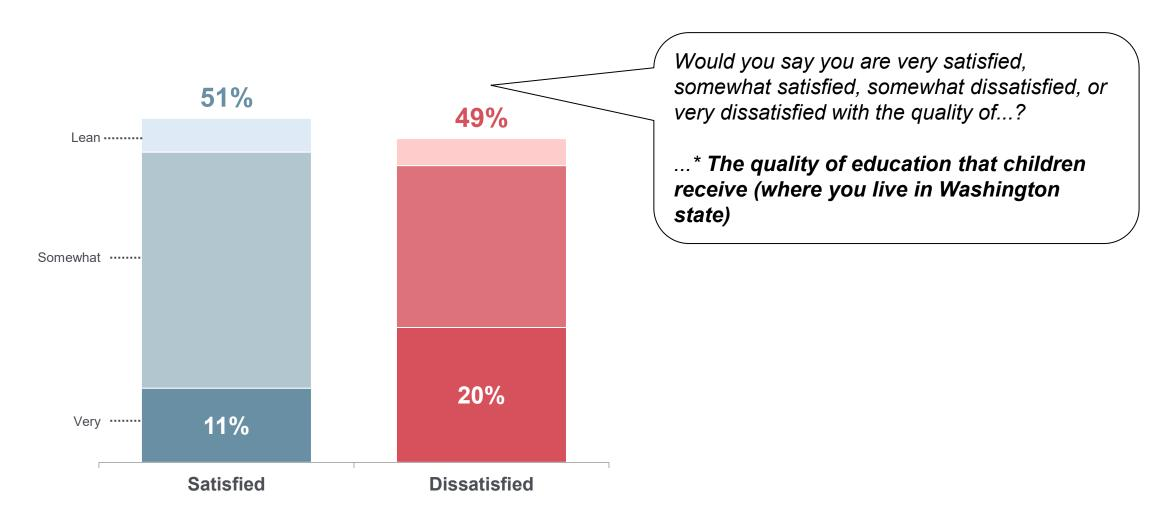
The weather 84% 16% Local environment 83% 17% The community you live in 76% 24% Access to health care 66% 34% Law enforcement 57% 43% Quality of infrastructure 52% 48% QUALITY OF EDUCATION 51% 49% Public safety 48% 52% 43% Affordability of health care 57% State and local tax rate 36% 64% 15% Cost of living 85% Cost of housing 15% 85%

\*Would you say you are very satisfied, somewhat satisfied, somewhat dissatisfied, or very dissatisfied with the quality of the following where you live in Washington State? Would you say you lean more towards satisfied or dissatisfied?





### Satisfaction with the Education Children Receive Where You Live Statewide 2024

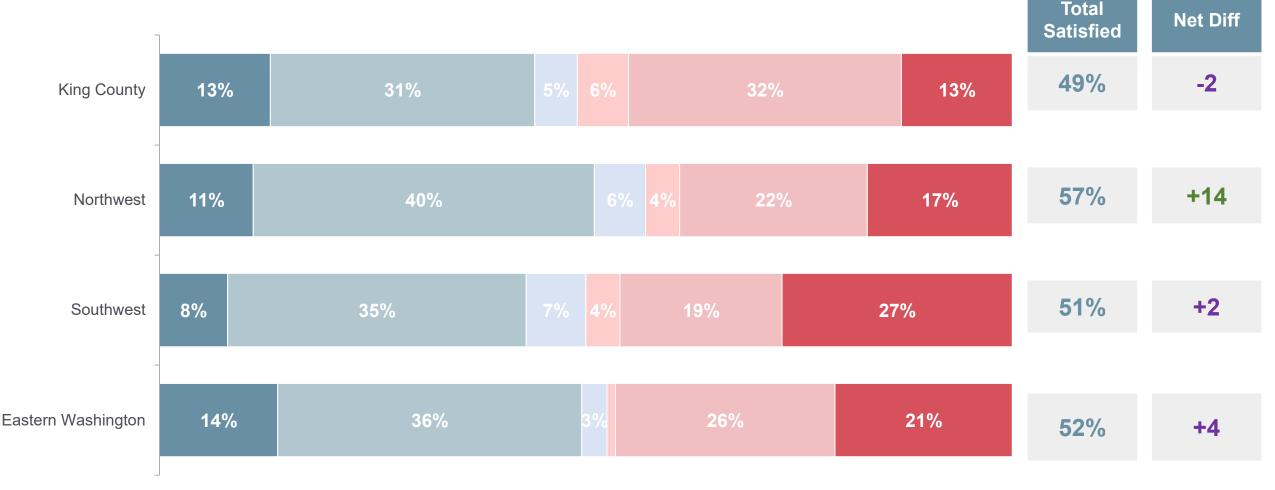




Regional differences: Votes everywhere except one region are evenly divided over satisfaction vs. dissatisfaction towards local education.

### Satisfaction Ratings for Local Children's Education\*

Very Satisfied | Somewhat Satisfied | Lean Satisfied | Lean Dissatisfied | Somewhat Dissatisfied | Very Dissatisfied

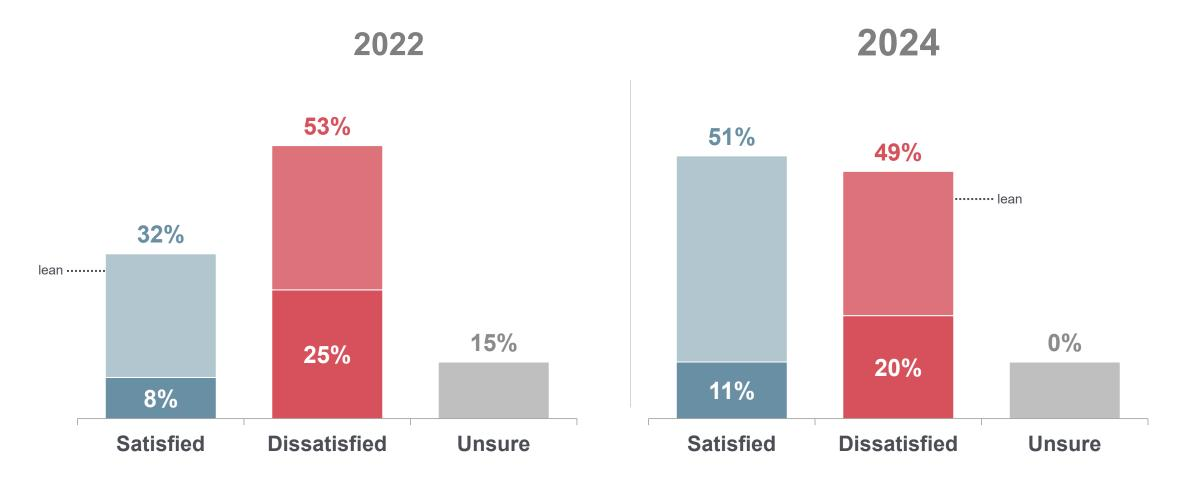


9 \*Would you say you are very satisfied, somewhat satisfied, somewhat dissatisfied, or very dissatisfied with the quality of the education that children receive where you live in Washington State?

## Perception of Local Education 2022 - 2024

Washington residents' perceptions of local education have improved since 2022.

### Washington Residents' Satisfaction with Local Children's Education in...\*



11

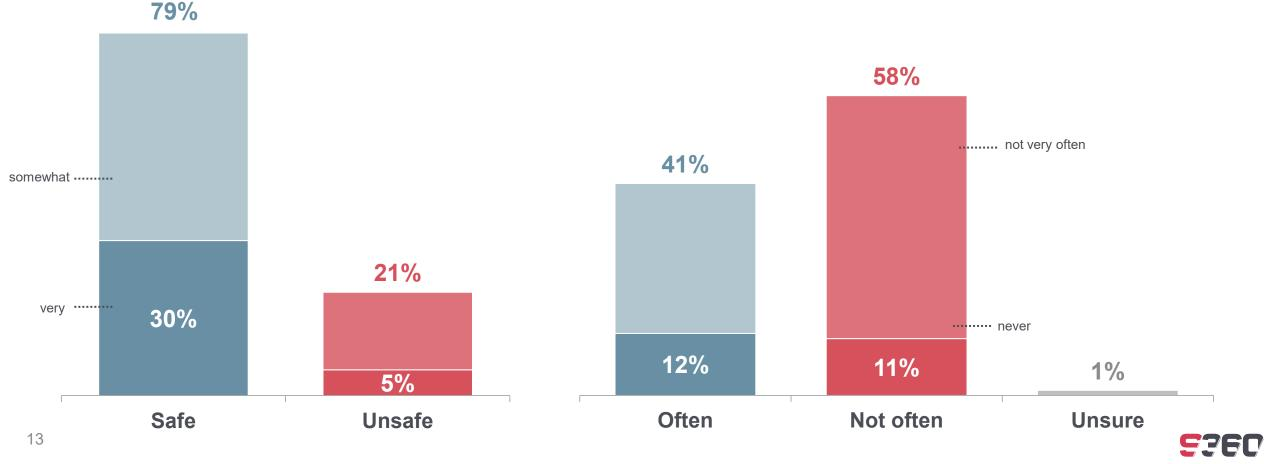
\*In general, would you say that things in the state of Washington are heading in the right direction or are things off on the wrong track?



Perceptions of Public Safety & Related Policy Preferences: 2024 Statewide Most registered voters in Washington feel relatively safe out in their community, and a majority *do not* report seeing crime often.

### How safe or unsafe do you feel when you are out in your community?

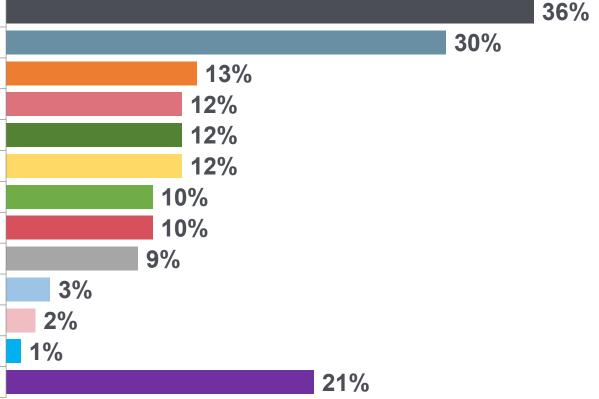
### In your community, how often do you see crime?



Among the 41% of registered voters who observe crime often, these voters describe burglary, theft, drug use and public intoxication as crimes seen most in their community.

### What type of crime do you see in your community?\*

Theft / Breaking and entering / Burglary Drugs / Drug Use / Public intoxication Street racing / reckless driving / traffic violations Mugging / Assaults / Robbery Car theft / Grand Theft Auto / Car break ins Vandalism / Graffiti / Littering Shoplifting / Store theft Shooting / Gun violence / Murder Loitering / Squatting / Homelessness Prostitution / Domestic abuse / trafficking 3% Gangs / Organized crime 2% Teen crime 1% Other / Miscellaneous



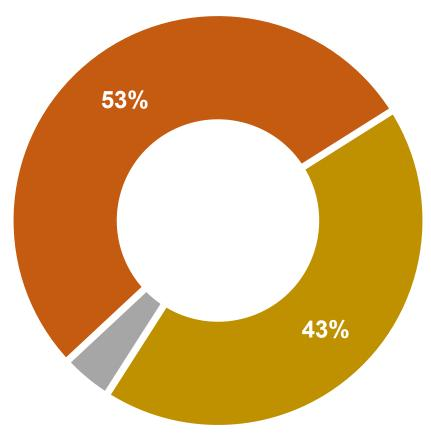




There is more crime now because criminals are not facing the consequences for their actions and are released back into our streets to commit more crimes.

#### Why is there more crime now?\*

"Some people say / others say ... "



There is more crime now because the criminal justice system is too focused on incarceration rather than rehabilitation and that makes it hard for people to return back into society, receive support, maintain a job, and remain crime-free.



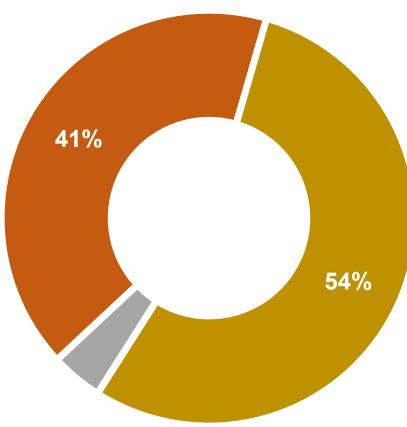
16

## Voters' opinions are highly polarized and divided on public policy approach toward drug addiction.

Why is there more drug addiction now?\*

"Some people say / others say ... "

There is more drug addiction now because politicians are allowing open-air drug dealing, cutting back on **police staffing** levels, and refusing to address the rise of new, more dangerous drugs such as synthetic fentanyl.



There is more drug addiction now because the criminal justice system is treating chemical drug dependency as a problem to incarcerate and throw in jail rather than treating it with proven **medical treatment** like methadone.

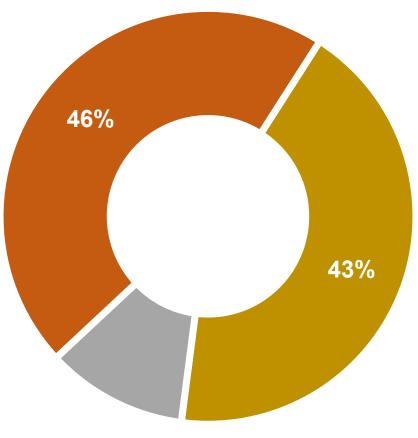




#### What is the best approach to reducing homelessness

A U.S. Supreme Court decision this year decided that it is not cruel and unusual punishment if local officials enforce anti-camping laws by dismantling homeless encampments and fining unhoused persons. In your opinion, should public policies to address homelessness and the unhoused population in Washington State prioritize:

Public policies should be more **sympathetic** to the unhoused population by increasing alternative housing options.



Public policies should be **tougher**, by clearing out encampments and fining individuals.

### Who we are: the leading public affairs firm across the West

### **Public Opinion Research**

 Our full-service, Seattle-based opinion research practice has deep experience conducting survey research on important issues across the state and country.

### Communications

• Whether placing a story in the national media, shaping coverage of a crisis, or engaging the grassroots on social media, we navigate toward success. When you work with S360, you join the best in the business.

### **Digital Marketing**

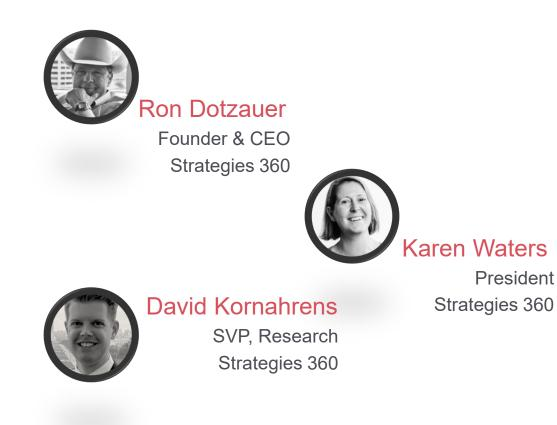
• S360's digital marketing team can identify audience behaviors, interests, demographics, and even voting histories with precision, guaranteeing your campaign gets noticed and your audiences take action.

### **Creative Services**

• We've worked with some of the best in the business to uncover and articulate their stories. We also deliver award-winning advertising and fundraising campaigns, marketing collateral, publications, and websites that inspire audiences to action.

### Education

 Our team has worked with over 50 school districts across Washington. We deliver strategic communications support, media relations, brand and creative strategy, digital marketing, web engineering, video, graphics, and more – especially around funding measures.







Karen Waters President



**David Kornahrens** SVP, Research



 $\bigcirc$ 

 $\bigcirc$ 

 $\bigcirc$ 

 $oldsymbol{O}$ 

Visit Our Website

2024 Pulse of Washington State: https://www.strategies360.com/komopoll/ | Toplines | Crosstabulations | Analysis Presentation